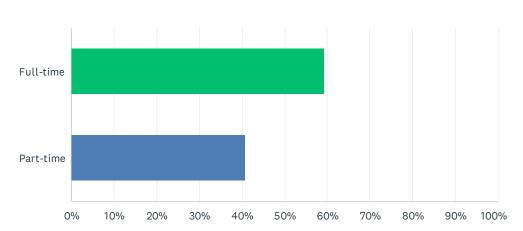
### Q1 Are you full-time or part-time?

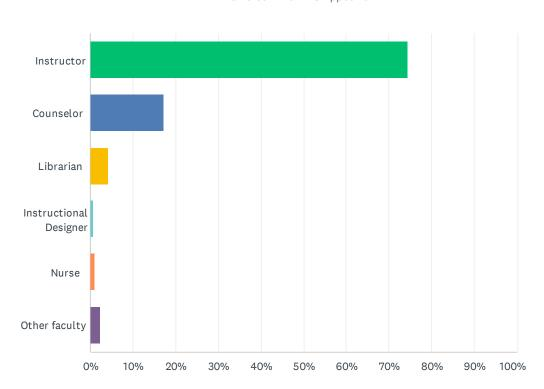




ANSWER CHOICES	RESPONSES	
Full-time	59.32%	245
Part-time	40.68%	168
TOTAL		413

#### Q2 What is your primary role?

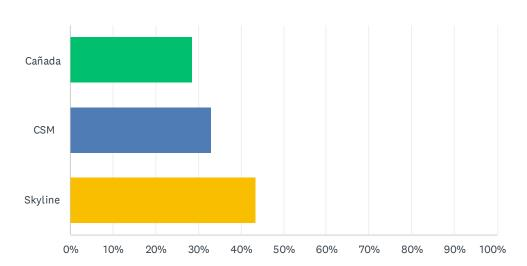
Answered: 413 Skipped: 0



ANSWER CHOICES	RESPONSES	
Instructor	74.33%	307
Counselor	17.19%	71
Librarian	4.36%	18
Instructional Designer	0.73%	3
Nurse	0.97%	4
Other faculty	2.42%	10
TOTAL		413

### Q3 What College do you work at? Select all that apply.

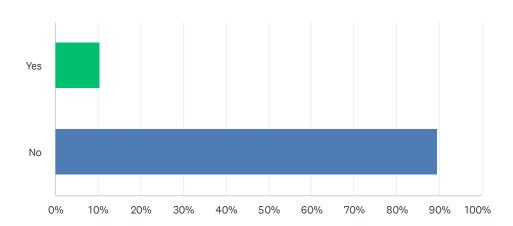
Answered: 412 Skipped: 1



ANSWER CHOICES	RESPONSES	
Cañada	28.64%	118
CSM	33.01%	136
Skyline	43.45%	179
Total Respondents: 412		

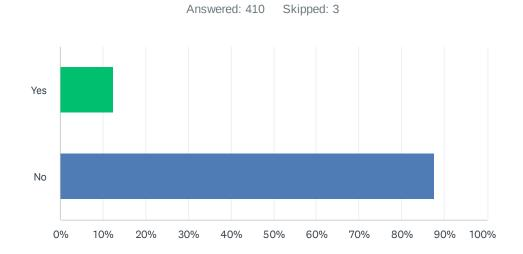
### Q4 Are you currently experiencing Covid-19 symptoms?

Answered: 411 Skipped: 2



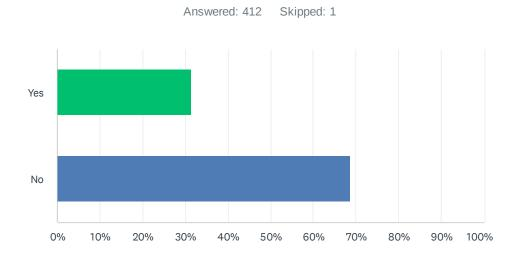
ANSWER CHOICES	RESPONSES	
Yes	10.46%	43
No	89.54%	368
TOTAL		411

# Q5 Have you or anyone in your household tested positive for Covid-19 in the past two weeks?



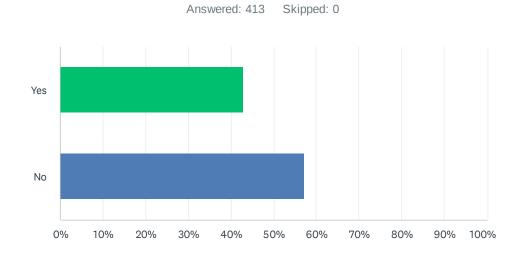
ANSWER CHOICES	RESPONSES	
Yes	12.44%	51
No	87.56%	359
TOTAL		410

# Q6 In the past two weeks have you been exposed to anyone who has recently tested positive for Covid-19 or who has been experiencing Covid-19 symptoms?



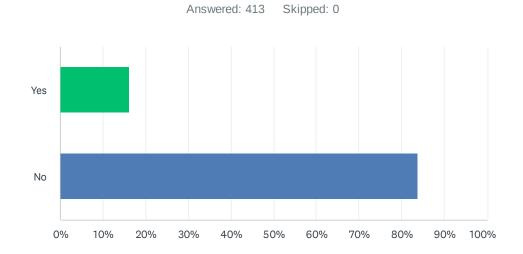
ANSWER CHOICES	RESPONSES	
Yes	31.31%	129
No	68.69%	283
TOTAL		412

### Q7 Do you live with someone who is elderly, immunocompromised or is otherwise at increased risk of severe illness from Covid-19?



ANSWER CHOICES	RESPONSES	
Yes	42.86%	177
No	57.14%	236
TOTAL		413

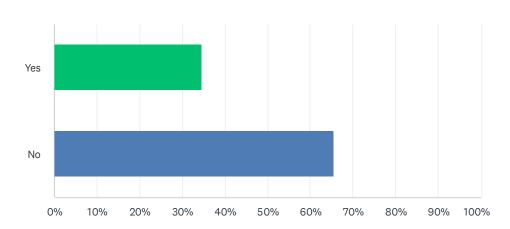
# Q8 Do you live with any children who are not eligible for vaccinations due to their age?



ANSWER CHOICES	RESPONSES	
Yes	16.22%	67
No	83.78%	346
TOTAL		413

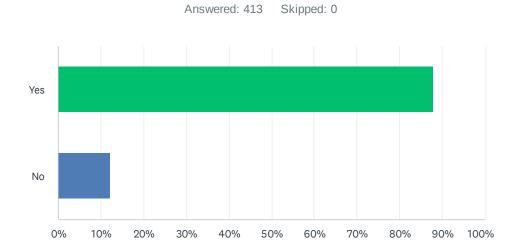
### Q9 Do you have children attending in-person school?





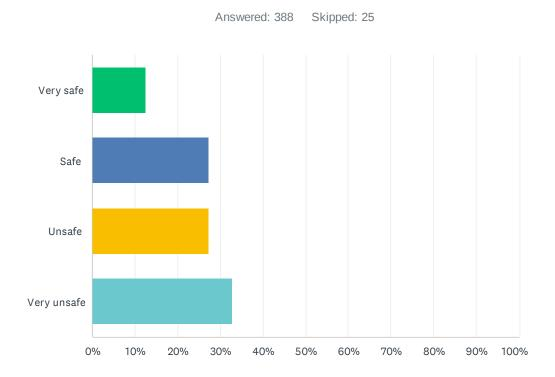
ANSWER CHOICES	RESPONSES	
Yes	34.47%	142
No	65.53%	270
TOTAL		412

### Q10 Are you assigned to work in-person at all during Spring 2022?



ANSWER CHOICES	RESPONSES	
Yes	87.89%	363
No	12.11%	50
TOTAL		413

### Q11 If you are assigned to work in person during the Spring 2022 semester, how safe do you feel working on campus?



ANSWER CHOICES	RESPONSES	
Very safe	12.63%	49
Safe	27.32%	106
Unsafe	27.32%	106
Very unsafe	32.73%	127
TOTAL		388

## Q12 Please feel free to share any thoughts you have regarding SMCCCD faculty health and safety during the Spring 2022 semester:

Answered: 230 Skipped: 183